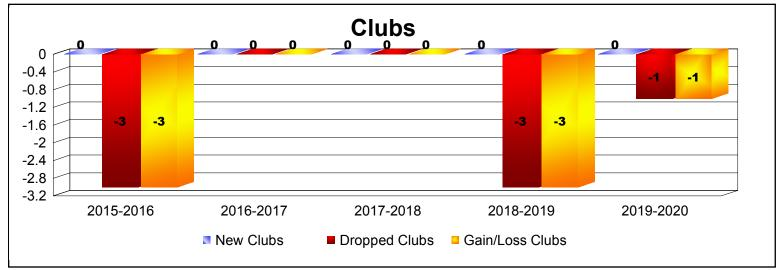
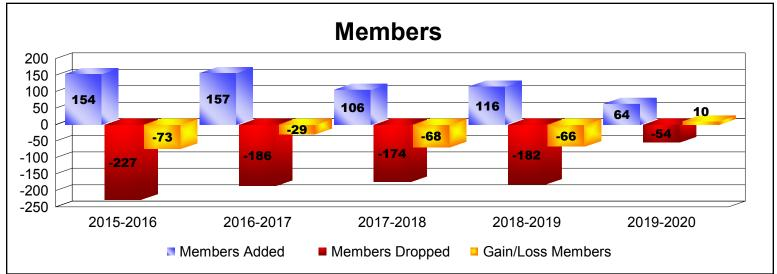
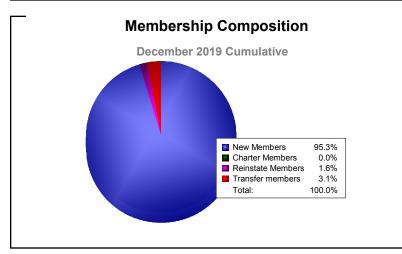
District 18 L

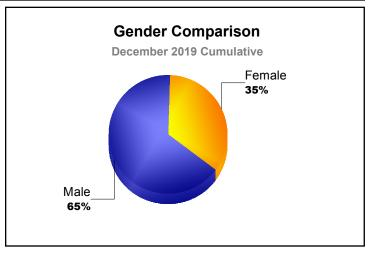
As of December 2019 Cumulative

Year	New Clubs	Dropped Clubs	Gain/ Loss Clubs	New Members	Charter Members	Reinstate Members	Transfer Members	Total Member Added	Total Members Dropped	Gain/ Loss Members
2015-2016	0	-3	-3	119	3	4	28	154	-227	-73
2016-2017	0	0	0	145	1	2	9	157	-186	-29
2017-2018	0	0	0	97	2	0	7	106	-174	-68
2018-2019	0	-3	-3	106	0	5	5	116	-182	-66
2019-2020	0	-1	-1	61	0	1	2	64	-54	10
Average	0	-1	-1	106	1	2	10	119	-165	-45









MBR0065 Page 1 of 1 1/6/2020 4:34:18AM